



Applicant Information

Applicant Name

Regional Key2018	
Chapter Name Kentucky Recordbook Conte	est /
,	
Statement of Candida	ate and Parent/Guardian
	n and certify that the records are true, complete and accurate and we hereby permit for information included in the application with the exception of the following:
Date	Parent/Guardian Signature
Date	Candidate's Signature
Certification	
	and find that the statements contained herein are such that we are able to recommend urthermore, we verify that he/she has conducted themselves in a manner to be a credit ool and community.
Date	Chapter President Signature
Date	Chapter Advisor Signature
Date	Superintendent or Principal Signature
Date	State Advisor or State Executive Committee Signature
Candidate's Scholast	ic Record
hereby certify this ap <mark>pli</mark> cant has scholarship and <mark>partic</mark> ipation in sc	achieved a high school record of "C" or better and has a satisfactory record of chool activites.
Date	Administrator or Counselor (indicate which)



KY KY9999

1 1

Applicant Contact Information

Name as you want it to appear on the certificate Name on the FFA Chapter Roster (if different)

Regional Key2018

Gender DOB Name Pronunciation

Male 01/01/1999

Address City State Zip Code

111 Ffa Camp Rd Hardinsburg KY 40143-2529

Email Address Home Phone

record.keeping@kyffa.org 270-756-2301
Parent/Guardian Name
Regional Key 2018 Parent/Guardian Name
Regional key 2018

Parent/Guardian Occupation Parent/Guardian Occupation Parent/Guardian Occupation

Teacher Farmer

Chapter Information

FFA Chapter Name School Name

Kentucky Recordbook Contest Record Keeping Exam

School Address School City School State School Zip Code
500 Mero Street Frankfort KY 40601

School Phone Chapter Advisor(s)

502-564-3472 Matt Chaliff; W. C. Montgomery

FFA History

Year FFA Membership Began Year Received Greenhand Degree Year Received Chapter Degree 2015 2016

Had continuous active FFA membership for the past 24 months?

Have your State and National FFA Dues been paid?

W--

Yes Yes

Education Information

High School Graduation Year If not, give date left school Years of Ag Education Offered (grades 7-12) in high school last attended

2018 4.00

Ag Education completed in High School Postsecondary/Vo-Tech Education Completed Four-year College Completed

Years: 4.00 Hours: Semesters: Quarters: Semesters: Quarters:

Major School Attended

Military Duty - Dates of Full-Time Active Military Duty

World Experiences in Agriculture - Date of International Placement



I. Application Dates

Began Agricultural Education Application Ending Date 8/15/2016 12/31/2017

II. SAE Types

Exploratory, Supplemental, or Improvement

____ Research

X Placement

X Entrepreneurship

III. Assets

1. Current/Operating Assets	Value at Beginning Date	Value at Ending Date
a. Cash on hand, checking and savings	\$0	\$1,637
b. Cash value - bonds, stocks, life insurance	\$0	\$0
c. Notes & Accounts Receivable	\$0	\$0
d. Current Inventory (Entrepreneurship Experiences)		X-1
Investment in harvesting and growing crops	\$0	Itemized ending
Investment in feed, seed, fertilizer, chemical, supplies, prepaid expenses, and other current assets		inventory values are reported on
3. Investment in merchandise, crops and animals purchased for resale	\$0	"Ending Current Inventory" page.
4. Investment in raised market livestock & poultry	\$0]

2. Non-Current Inventory	Value at Beginning Date	Value at Ending Date
a. Investment in non-depreciable draft, pleasure, and breeding animals	\$0	Itemized ending
b. Investment in depreciable draft, pleasure, and breeding animals	\$0	inventory values
c. Investment in depreciable machinery, equipment, and fixtures	\$0	are reported on
d. Investment in depreciable land improvements, buildings, and fixtures	\$0	"Ending Non- Current
e. Investment in land	\$0	Inventory" page.

IV. Liabilites	Value at Beginning Date	Value at Ending Date
a. Accounts and notes payable	\$0	\$0
b. Current portion of non-current debt (the portion of non-current debt during this calendar year)	\$0	\$500
c. Real Estate Mortgages (total real estate mortgages minus current portions)	\$0	\$0
d. Other non-current liabilities (total other non-current liabilities minus current portions)	\$0	\$500


V. Personal Cash Income & Expense

Total Value

a. Sources of cash gifts	\$0
b. Sources of cash from Ag related (non-SAE) and personal earnings	\$0
c. (Deduct) Total Personal Expense/Draw	\$1,188
d. (Deduct) Education Expenses Taken Out	\$0

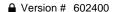


Pathway	Employer or Project Name Job Title, Responsibilites, or Project Description	Unpaid Hours	Paid Hours	Total Hours	Gross Earnings	Current Expenses
Agribusiness Systems	Ace Hardware I began work at Ace Hardware in November stocking shelves and assisting customers.		94	94	\$964	
	TOTAL		94	94	\$964	



Pathway	Name & Description	Size/Scope of Enterprise
Animal Systems	Market Hog Production I bought four feeder pigs and raised them to market weight.	4 head

Pathway	Name & Description	Size/Scope of Enterprise
Animal Systems	Market Hog Production I bought two feeder pigs and raised them to market weight.	2 head
Plant Systems	Pumpkin Production I grew one acre of pumpkins that I sold at festivals and to customers. I obtained an FSA Youth Loan to help me get started.	1 acres





A. Harvested and Growing Crops/Plants on 12/31/2017

	Description	Quantity	Value
Q.	Q -1	TOTAL	OF.

B. Feed, Seed, Fertilizer, Chemicals, Supplies, Prepaid Expenses, and other Current Assets on 12/31/2017

Description	Quantity	Value
Fertilizer (Pumpkin Production)		\$30
	TOTAL	\$30

C. Merchandise, Crops, and Animals Purchased for Resale on 12/31/2017

Description	Quantity	Value
	TOTAL	

D. Raised Market Animals on 12/31/2017

Description	Quantity	Value
\ \ \ \ \ \ \ \ \ \ \ \ \ \ \ \ \ \ \	TOTAL	

E. Non-Depreciable Draft, Pleasure, or Breeding Animals on 12/31/2017

Description		Quantity	Ending Total Value
	-	TOTAL	8

F. Depreciable Draft, Pleasure, or Breeding Animals on 12/31/2017

Description	Quantity	Acquisition Cost	Depreciation Claimed	Value
	TOTAL			

G. Depreciable Machinery, Equipment, and Fixtures on 12/31/2017

Description		Acquisition Cost	Depreciation Claimed	Value
Creep Feeder		\$147	\$12	\$135
Farmall Super C	OP.	\$1,250	\$33	\$1,218
Signs		\$46	\$9	\$37
	TOTAL	\$1,443	\$54	\$1,389

H. Depreciable Land Improvements, Buildings, and Fences on 12/31/2017

Description	Acquisition Cost	Depreciation Claimed	Value
TOTAL			

I. Land on 12/31/2017

Description	Quantity	Acquisition Cost
	TOTAL	



2018 Kentucky State FFA DegreeIncome and Expense Summary of SAE Program

2 2 2 2 3 3 4 5 5 5 5 5 5 5 5 5 5 5 5 5 5 5 5 5	1011		5
	2016	2017	Total
1. Revenues from Operations			
a. Closing Current Inventory	\$500	\$30	\$30
b. Beginning Current Inventory	\$0	\$500	\$0
c. Change in Current Inventory	\$500	-\$470	\$30
d. Cash Sales	\$500	\$2,688	\$3,188
e. Value Used at Home (Non-cash)	\$0	\$265	\$265
f. Value of Production Transferred to other enterprise, Transferred to Non-Current, Bartered or Labor Exchanged (Non-cash)	\$0	\$325	\$325
g. Gross Revenues (Change in Current Inventory and Total Sales)	\$1,000	\$2,808	\$3,808
2. Expenses from Operations			- 4
a. Inventory Purchased for Resale (Cash)	\$180	\$0	\$180
b. Inventory Purchased for Resale (Non-Cash	\$0	\$70	\$70
c. Cash Expenses (all other types)	\$30	\$675	\$705
d. Non-Cash Expenses (Transferred, Bartered,			
or SAE Labor Exchange) e. Contributed Non-Cash Expenses (Gift or non-	\$0	\$255	\$255
SAE Labor Exchange)	\$0	\$0	\$0
f. Total Operating Expenses	\$210	\$1,000	\$1,210
3. Net Income from Operations	\$790	\$1,809	\$2,599
4. Non-Current Inventory			
a. Closing Inventory	\$0	\$1,389	\$1,389
b. Transfer in from Operations (Non-Cash Transfers of non-current assets)	\$0	\$0	\$0
c. Contributed Inventory (Outside contribution of non-current assets - gift)	\$0	\$0	\$0
d. Purchases	\$0	\$1,443	\$1,443
e. Beginning Inventory	\$0	\$0	\$0
f. Sales	\$0	\$0	\$0
g. Non-Cash Sales			
g Gasti Gates	\$0	\$0	\$0
h. Net Non-Current Transactions	·	\$0 -\$54	\$0 -\$54
h. Net Non-Current Transactions	\$0 \$0	·	·
	·	·	
h. Net Non-Current Transactions 5. Net Income From Operations & Net Non-Current Transactions	\$0	-\$54	-\$54
h. Net Non-Current Transactions 5. Net Income From Operations & Net Non-Current Transactions	\$0	-\$54	-\$54
h. Net Non-Current Transactions 5. Net Income From Operations & Net Non-Current Transactions 6. Annual Profitability Measures a. Operating Profit Margin (OPM) Net Operating Income/Totals Sales = % of	\$0 \$790	-\$54 \$1,755	-\$54 \$2,545
h. Net Non-Current Transactions 5. Net Income From Operations & Net Non-Current Transactions 6. Annual Profitability Measures a. Operating Profit Margin (OPM) Net Operating Income/Totals Sales = % of sales related to profit b. % of Total Returns from Net Non-Current	\$0 \$790	-\$54 \$1,755	-\$54 \$2,545
h. Net Non-Current Transactions 5. Net Income From Operations & Net Non-Current Transactions 6. Annual Profitability Measures a. Operating Profit Margin (OPM) Net Operating Income/Totals Sales = % of sales related to profit b. % of Total Returns from Net Non-Current Gains (Net Non-Current Gains/Total Gains) c. Review Non-Current Ending Inv. Value	\$0 \$790	-\$54 \$1,755	-\$54 \$2,545
h. Net Non-Current Transactions 5. Net Income From Operations & Net Non-Current Transactions 6. Annual Profitability Measures a. Operating Profit Margin (OPM) Net Operating Income/Totals Sales = % of sales related to profit b. % of Total Returns from Net Non-Current Gains (Net Non-Current Gains/Total Gains)	\$0 \$790	-\$54 \$1,755	-\$54 \$2,545



2018 Kentucky State FFA DegreeFinancial Balance Sheet Statement - Assets & Liabilities

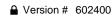
A. Assets	Beginning Value	Ending Value
1. Current Assets	1.1.00	
a. Cash on hand, checking and savings	\$0	\$1,637
b. Cash Value - Bonds, stocks, life insurance	\$0	\$0
c. Notes & Accounts Receivable	\$0	\$0
d. Current Inventory (Entrepreneurship Experiences)		
1. Investment in harvesting and growing crops/plants	\$0	\$0
2. Investment in feed, seed, fertilizer, chemical, supplies, prepaid expenses, and other current assets	\$0	\$30
3. Investment in merchandise, crops, and animals purchased for resale	\$0	\$0
4. Investment in raised market animals	\$0	\$0
e. Total Current Inventory	\$0	\$30
f. Total Current Assets	\$0	\$1,667
		0 1
2. Non-Current Assets		
a. Non-Current Inventory		
Investment in non-depreciable draft, pleasure, and breeding animals	\$0	\$0
2. Investment in depreciable draft, pleasure, and breeding animals	\$0	\$0
Investment in depreciable machinery, equipment, and fixtures	\$0	\$1,389
4. Investment in depreciable land improvements, buildings, and fences	\$0	\$0
5. Investment in land	\$0	\$0
b. Total Non-Current Assets	\$0	\$1,389
3. Total Assets	\$0	\$3,056
0,		-
B. Liabilities		
1. Current Liabilites		
a. Accounts and Notes Payable	\$0	\$0
b. Current Portion of Non-Current Debt (the portion of non-current debt during this calendar year)	\$0	\$500
c. Total Current Liabilites	\$0	\$500
2. Non-Current Liabilites		
a. Real Estate Mortgages	\$0	\$0
b. Other Non-Current Liabilities	\$0	\$500
c. Total Non-Current Liabilities	\$0	\$500
3. Total Liabilities	\$0	\$1,000



2018 Kentucky State FFA DegreeFinancial Balance Sheet Information - Personal Contribution & Net Worth

C. Summary of Contributed Capital (Personal Finances in Balance Sheet)	
1. Beginning Value	\$0
2. Sources of Cash Gifts	\$0
3. Sources of Cash from Ag Related (non-SAE) and personal earnings	\$0
4. Sources of Non-Cash Contributions (Current and Non-Current)	\$0
5. (Deduct) Non-Cash Sales for "Used at Home"	\$265
6. (Deduct) Total Personal Draw	\$1,188
7. (Deduct) Education Expenses Taken Out	\$0
8. Net Personal Contribution	-\$1,453

D. Net Worth	Beginning Value	Ending Value
1. Contributed Capital (Represents the value of personal contribution)	\$0	-\$1,453
2. Retained Earnings (Represents the value of SAE net income, entrepreneurship, placement, research)		\$3,508
3. Total Net Worth	\$0	\$2,056
4. Total Liabilities & Net Worth	\$0	\$3,056
E. Accuracy Check for the Balance Sheet (Assets = Liabilities + Equity) & Growth		
1. Beginning Value	MET	
2. Ending Value		MET
3. Difference (met = \$0)	\$0	\$0
4. Total Growth in Equity		\$2,056
F. Financial Management Ratios		
Current Ratio (Measure of Liquidity) (Current Assets/Current Liabilities)		3.33
2. Working Capital (Measure of Liquidity) (Total Current Assets minus Total Current Liabilities)	\$0	\$1,167





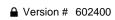
2018 Kentucky State FFA DegreeFinancial Balance Sheet Statement - Earnings & Productively Invested

G. SAE Earnings		
1. Placement SAE Earnings (Cash)		\$964
2. Entrepreneurship SAE Ear <mark>nings (C</mark> ash & Non-Cash)		\$2,545
3. Total SAE Earnings (Retained Earnings)	a.	\$3,508

H. Productively Invested	
1. Change in Net Worth (Productively Invested from Operations)	\$2,056
2. (Add) Total Educational Expenses (Personal Use)	\$0
3. (Deduct) Net Sources of Assets from Gifts or Non-SAE	\$0
4. Total Growth in Productively Invested	\$2,056

I. Unpaid Hours		
1. Total Unpaid Hours		0
2. Factor Per Hour	QL'	3.56
3. Unpaid hours allowance (hours x rate)	0,	0

J. Qualification Check	Your Value	Condition
Qualified under at least one option (Details of each option are listed below)		Met
Option 1 Conditions - Qualification on Finances		
a. Productively Invested at least \$1500	\$2,056	Met
b. SAE Earnings at least \$1500	\$3,508	Met
Option 2 Conditions - Qualification on Unpaid Hours		
a. Unpaid Hours at least 300	0	1
Option 3 Conditions - Qualification on Combination		
a. Unpaid Hours/300 + Productively Invested/\$1500 is at least 100%	137%	Met
b. Unpaid Hours/300 + SAE Earnings/\$1500 is at least 100%	234%	Met





Activity	Chapter	Area, District or Region	State	National Finals Multii-State	National
National FFA Convention and Expo				10	17
212 Leadership Confernence	4		17	•	
State FFA Convention	-		17	^	
CDE: Land - Land Judging		17			
CDE: Swine Impromptu Speaking - Regional Swine Impromptu		17			





Individual / Group / Organizationto whom service was PROVIDED	Service performed and whom you performed the service with if applicable	Hours
Church	Thanksgiving Outreach Event	13.00
County Fair	Volunteer	16.00
	TOTAL	29.00

Qualification Check

	Your Value	Condition
At least 2 different activities	2	MET
At least 25 hours	29.0	MET



Item	Value
FFA Member Number	MISSING
Missing Name Pronunciation	MISSING
Candidate has been an active FFA member for at least the immediate past 24 months.	MET
Candidate has the Chapter and Greenhand FFA Degree.	MET
Non-cash income and expense is balanced each year on the Income/Expense Report.	MET
Accuracy Check for the Balance Sheet (Assets = Liabilities + Equity) & Growth	MET
Candidate has recorded of at least 25 hours community service and at least 2 different activities.	MET
Student qualifies for the Degree with earnings, productively invested, and hours.	MET
Student has done at least 5 activities above the chapter level.	MET

All areas must be answered and approved by FFA Advisor

Cir	cle	Initial	Circle "Y" if the statement is "YES" and "N" if the statement is "No". Please Initial!
Υ	N	1.	Has the student performed at least ten (10) parliamentary procedure abilities?
Y	N	2.	Has the student given a six-minute speech on a topic related to agriculture or FFA? What was the topic (list in the space below)?
Y	N	3.	In reviewing FFA activities (section in this award application), the student has been involved in a minimum of 3-regional, 2-state or 1-national activity.
Y	N	4.	The candidate, parent/guardian, chapter president, chapter advisor and administration have signed the cover page of this application.
Y	N	5.	All information in this application is accurate, represents records and work done by the student and is completely documented in their record book.

Signature of FFA Advisor	 Date