



Applicant Information

Applicant Name	20	
Key24 Regional		
Chapter Name		
Kentucky Recordbook Contest	X	
Statement of Candidate a	nd Parent/Guardian	
	ertify that the records are true, complete and accurate and we he ation included in the application with the exception of the followin	
Date	Parent/Guardian Signature	
Date	Candidate's Signature	
Certification		
o the organization, chapter, school and o	ore, we verify that he/she has conducted themselves in a manner community.	0
Date	Chapter President Signature	a'
Date	Chapter Advisor Signature	
Date	Superintendent or Principal Signature	
Date	State Advisor or State Executive Committee Signature	
4		4
Candidate's S <mark>cholast</mark> ic Re	ecord	
hereby certify this applicant has achieve scholarship and participation in school ac	ed a high school record of "C" or better and has a satisfactory rectivites.	ord of
		1
Date	Administrator or Counselor (indicate which)	



KY KY9999

Applicant Contact Information

Name on the FFA Chapter Roster (if different)

Key24 Regional

Name as you want it to appear on the certificate

Gender Name Pronunciation

No Answer

Address City State Zip Code

111 Ffa Camp Rd Hardinsburg KY 40143

Email Address Home Phone

record.keeping@kyffa.org 2707562301
Parent/Guardian Name Parent/Guardian Name

Regional Key 2024
Parent/Guardian Occupation

Regional Key 2024
Parent/Guardian Occupation

Teacher Farmer

Chapter Information

FFA Chapter Name School Name

Kentucky Recordbook Contest Record Keeping Exam

School Address School City School State School Zip Code
500 Mero Street Frankfort KY 40601

School Phone Chapter Advisor(s)

502-564-3472 Matt Chaliff; W. C. Montgomery

FFA History

Year FFA Membership Began Year Received Greenhand Degree Year Received Chapter Degree 2021 2022

Had continuous active FFA membership for the past 24 months?

Have your State and National FFA Dues been paid?

Yes Yes

Education Information

High School Graduation Year If not, give date left school Years of Ag Education Offered (grades 7-12) in high school last attended

4.00

Ag Education completed in High School Postsecondary/Vo-Tech Education Completed Four-year College Completed

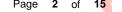
Years: 4.00 Hours: Semesters: Quarters: Semesters: Quarters:

Major School Attended

Military Duty - Dates of Full-Time Active Military Duty

World Experiences in Agriculture - Date of International Placement

△ Version # 1634668





I. Application Dates

Began Agricultural Education Application Ending Date 8/15/2021 12/31/2023

II. SAE Types

Exploratory, Supplemental, or Improvement

_____ Research

X Placement

X Entrepreneurship

III. Assets

1. Current/Operating Assets	Value at Beginning Date	Value at Ending Date
a. Cash on hand, checking and savings	\$0	\$2,880
b. Cash value - bonds, stocks, life insurance	\$0	\$0
c. Notes & Accounts Receivable	\$0	\$0
d. Current Inventory (Entrepreneurship Experiences)		X-1
1. Investment in harvesting and growing crops	\$0	Itemized ending
2. Investment in feed, seed, fertilizer, chemical, supplies, prepaid		inventory values
expenses, and other current assets	\$0	are reported on
3. Investment in merchandise, crops and animals purchased for resale	\$0	"Ending Current Inventory" page.
4. Investment in raised market livestock & poultry	\$0]ontory page.

2. Non-Current Inventory Value at Beginn		Value at Ending Date
a. Investment in non-depreciable draft, pleasure, and breeding animals	\$0	Itemized ending
b. Investment in depreciable draft, pleasure, and breeding animals	\$0	inventory values
c. Investment in depreciable machinery, equipment, and fixtures	\$0	are reported on
d. Investment in depreciable land improvements, buildings, and fixtures	\$0	"Ending Non- Current
e. Investment in land	\$0	Inventory" page.

IV. Liabilites	Value at Beginning Date	Value at Ending Date
a. Accounts and notes payable	\$0	\$0
b. Current portion of non-current debt (the portion of non-current debt during this calendar year)	\$0	\$700
c. Real Estate Mortgages (total real estate mortgages minus current portions)	\$0	\$0
d. Other non-current liabilities (total other non-current liabilities minus current portions)	\$0	\$1,400

V. Personal Cash Income & Expense

Total Value

a. Sources of cash gifts	\$0
b. Sources of cash from Ag related (non-SAE) and personal earnings	\$0
c. (Deduct) Total Personal Expense/Draw	\$560
d. (Deduct) Education Expenses Taken Out	\$0







Pathway	Employer or Project Name Job Title, Responsibilites, or Project Description	Unpaid Hours	Paid Hours	Total Hours	Gross Earnings	Current Expenses
Agribusiness Systems	Placement at J & W Feeds I worked at J & W Feeds. I helped fill customer orders and load trucks.		105	105	\$1,142	
	TOTAL		105	105	\$1,142	



Pathway Name & Description		Size/Scope of Enterprise
Animal Systems	Golden Retriever Puppy Production I bought a female Golden Retriever in September. I plan to raise puppies next year.	1 head

2023

Pathway	Name & Description Size/Scope of Enterprise	
Plant Systems	Cut Flower Production I secured an FSA Youth Loan to begin my cut flower business. I grew flowers on my farm and sold them at the Farmers Market. I also did one wedding and made arrangements for a Christmas event.	1
Animal Systems	Golden Retriever Puppy Production Millie had four puppies in October. I sold three puppies and have one left to sell. I hope to have two litters of puppies next year.	4 head

A. Harvested and Growing Crops/Plants on 12/31/2023

Description		Quantity	Value
Q.	QL'	TOTAL	QL.

B. Feed, Seed, Fertilizer, Chemicals, Supplies, Prepaid Expenses, and other Current Assets on 12/31/2023

Description	Quantity	Value
Mason Jars (Cut Flower Production)	1 other	\$20
Floral Ribbon (Cut Flower Production)	1 other	\$26
	TOTAL	\$46

C. Merchandise, Crops, and Animals Purchased for Resale on 12/31/2023

Description	Quantity	Value
	TOTAL	

D. Raised Market Animals on 12/31/2023

Description	Quantity	Value
Puppy #2 (Golden Retriever Puppy Production)	1	\$400
	TOTAL	\$400

E. Non-Depreciable Draft, Pleasure, or Breeding Animals on 12/31/2023

Description	Quantity	Ending Total Value
	TOTAL	C

F. Depreciable Draft, Pleasure, or Breeding Animals on 12/31/2023

Description	Quantity	Acquisition Cost	Depreciation Claimed	Value
Millie	1.00	\$950	\$213	\$738
	TOTAL	\$950	\$213	\$738

G. Depreciable Machinery, Equipment, and Fixtures on 12/31/2023

Description		Acquisition Cost	Depreciation Claimed	Value
MTD Tiller	OP.	\$350	\$34	\$316
Bow Maker		\$45	\$4	\$41
Dog Kennel		\$450	\$35	\$415
	TOTAL	\$845	\$73	\$772

H. Depreciable Land Improvements, Buildings, and Fences on 12/31/2023

Description	Acquisition Cost	Depreciation Claimed	Value
TOTAL	Y		

I. Land on 12/31/2023

Description	Quantity	Acquisition Cost
	TOTAL	

□ Version # 1634668



2024 Kentucky State FFA DegreeIncome and Expense Summary of SAE Program

4	2021	2022	2023	Total
1. Revenues from Operations				
a. Closing Current Inventory	\$0	\$15	\$446	\$446
b. Beginning Current Inventory	\$0	\$0	\$15	\$0
c. Change in Current Inventory	\$0	\$15	\$431	\$446
d. Cash Sa <mark>les</mark>	\$0	\$0	\$2,625	\$2,625
e. Value Used at Home (Non-cash)	\$0	\$0	\$0	\$0
f. Value of Production Transferred to other enterprise, Transferred to Non-Current, Bartered or Labor Exchanged (Non-cash)	\$0	\$0	\$0	\$0
g. Gross Revenues (Change in Current Inventory and Total Sales)	\$0	\$15	\$3,056	\$3,071
2. Expenses from Operations			4	
a. Inventory Purchased for Resale (Cash)	\$0	\$0	\$0	\$0
b. Inventory Purchased for Resale (Non-Cash Transfers)	\$0	\$0	\$0	\$0
c. Cash Expenses (all other types)	\$0	\$25	\$907	\$932
d. Non-Cash Expenses (Transferred, Bartered, or SAE Labor Exchange)	\$0	\$0	\$0	\$0
e. Contributed Non-Cash Expenses (Gift or non-SAE Labor Exchange)	\$0	\$0	\$100	\$100
f. Total Operating Expenses	\$0	\$25	\$1,007	\$1,032
3. Net Income from Operations	\$0	-\$10	\$2,049	\$2,039
or Net Income from Operations	40	410	Ψ2/043	42,033
4. Non-Current Inventory				
a. Closing Inventory	\$0	\$844	\$1,509	\$1,509
b. Transfer in from Operations (Non-Cash Transfers of non-current assets)	\$0	\$0	\$0	\$0
c. Contributed Inventory (Outside contribution of non-current assets - gift)	\$0	\$0	\$350	\$350
d. Purchases	\$0	\$950	\$1,245	\$2,195
e. Beginnin <mark>g Invent</mark> ory	\$0	\$0	\$844	\$0
f. Sales	\$0	\$0	\$700	\$700
g. Non-Cash Sales	\$0	\$0	\$0	\$0
h. Net Non-Current Transactions	\$0	-\$106	-\$229	-\$336
5. Net Income From Operations & Net Non- Current Transactions	\$0	-\$116	\$1,820	\$1,703
6. Annual Profitability Measures				
a. Operating Profit Margin (O <mark>PM)</mark> Net Operating Inco <mark>me/To</mark> tals Sales = % of sales related to profit			67%	66%
b. % of Total Returns from Net Non-Current Gains (Net Non-Current Gains/Total Gains)				
c. Review Non-Current Ending Inv. Value				
7. Non-Cash Transfer/Exchange Review				
7. Non-Cash Transfer/Exchange Review a. Check if Non-Cash Transactions are Balanced	YES	YES	YES	YES



2024 Kentucky State FFA DegreeFinancial Balance Sheet Statement - Assets & Liabilities

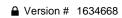
A. Assets	Beginning Value	Ending Value
1. Current Assets		
a. Cash on hand, checking and savings	\$0	\$2,880
b. Cash Value - Bo <mark>nds, stoc</mark> ks, life insurance	\$0	\$0
c. Notes & Accounts Receivable	\$0	\$0
d. Current Inventory (Entrepreneurship Experiences)		
1. Investment in harvesting and growing crops/plants	\$0	\$0
2. Investment in feed, seed, fertilizer, chemical, supplies, prepaid expenses, and other current assets	\$0	\$46
3. Investment in merchandise, crops, and animals purchased for resale	\$0	\$0
4. Investment in raised market animals	\$0	\$400
e. Total Current Inventory	\$0	\$446
f. Total Current Assets	\$0	\$3,326
		2 1
2. Non-Current Assets		
a. Non-Current Inventory		
1. Investment in non-depreciable draft, pleasure, and breeding animals	\$0	\$0
2. Investment in depreciable draft, pleasure, and breeding animals	\$0	\$738
Investment in depreciable machinery, equipment, and fixtures	\$0	\$772
4. Investment in depreciable land improvements, buildings, and fences	\$0	\$0
5. Investment in land	\$0	\$0
b. Total Non-Current Assets	\$0	\$1,509
		- 1
3. Total Assets	\$0	\$4,835
		-
B. Liabilities		
1. Current Liabilites		
a. Accounts and Notes Payable	\$0	\$0
b. Current Portion of Non-Current Debt (the portion of non-current debt during this calendar year)	\$0	\$700
c. Total Current Liabilites	\$0	\$700
2. Non-Current Liabilites		
a. Real Estate Mortgages	\$0	\$0
b. Other Non-Current Liabilities	\$0	\$1,400
c. Total Non-Current Liabilities	\$0	\$1,400
3. Total Liabilities	\$0	\$2,100



2024 Kentucky State FFA Degree
Financial Balance Sheet Information - Personal Contribution & Net Worth

C. Summary of Contributed Capital (Personal Finances in Balance Sheet)	
1. Beginning Value	\$0
2. Sources of Cash Gifts	\$0
3. Sources of Cash from Ag Related (non-SAE) and personal earnings	\$0
4. Sources of Non-Cash Contributions (Current and Non-Current)	\$450
5. (Deduct) Non-Cash Sales for "Used at Home"	\$0
6. (Deduct) Total Personal Draw	\$560
7. (Deduct) Education Expenses Taken Out	\$0
8. Net Personal Contribution	-\$110

D. Net Worth	Beginning Value	Ending Value
1. Contributed Capital (Represents the value of personal contribution)	\$0	-\$110
2. Retained Earnings (Represents the value of SAE net income, entrepreneurship, placement, research)		\$2,845
3. Total Net Worth	\$0	\$2,735
4. Total Liabilities & Net Worth	\$0	\$4,835
E. Accuracy Check for the Balance Sheet (Assets = Liabilities + Equity) & Growth		
1. Beginning Value	MET	
2. Ending Value		MET
3. Difference (met = \$0)	\$0	\$0
4. Total Growth in Equity		\$2,735
F. Financial Management Ratios		
1. Current Ratio (Measure of Liquidity) (Current Assets/Current Liabilities)		4.75
2. Working Capital (Measure of Liquidity) (Total Current Assets minus Total Current Liabilities)	\$0	\$2,626







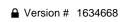
2024 Kentucky State FFA DegreeFinancial Balance Sheet Statement - Earnings & Productively Invested

G. SAE Earnings		
1. Placement SAE Earnings (Cash)		\$1,142
2. Entrepreneurship SAE Earnings (Cash & Non-Cash)		\$1,703
3. Total SAE Earnings (Retained Earnings)	Q '	\$2,845

H. Productively Invested	
1. Change in Net Worth (Productively Invested from Operations)	\$2,735
2. (Add) Total Educational Expenses (Personal Use)	\$0
3. (Deduct) Net Sources of Assets from Gifts or Non-SAE	\$0
4. Total Growth in Productively Invested	\$2,735

I. Unpaid Hours		
1. Total Unpaid Hours		0
2. Factor Per Hour	6	3.56
3. Unpaid hours allowance (hours x rate)	0,	0

J. Qualification Check	Your Value	Condition
Qualified under at least one option (Details of each option are listed below)		Met
Option 1 Conditions - Qualification on Finances		
a. Productively Invested at least \$1500	\$2,735	Met
b. SAE Earnings at least \$1500	\$2,845	Met
Option 2 Conditions - Qualification on Unpaid Hours		
a. Unpaid Hours at least 300	0	1
Option 3 Conditions - Qualification on Combination		
a. Unpaid Hours/300 + Productively Invested/\$1500 is at least 100%	182%	Met
b. Unpaid Hours/300 + SAE Earnings/\$1500 is at least 100%	190%	Met





Activity	Chapter	Area, District or Region	State	National Finals Multii-State	National
CDE: Floral Impromptu Speaking - Floral Speaking Contest		23		100	
CDE: Welding - State Welding CDE	4		23	-	1
CDE: Welding - Welding CDE	1	22			





Individual / Group / Organization to whom service was PROVIDED	Service performed and whom you performed the service with if applicable	Hours
Toys for Kids Program		7.00
	TOTAL	7.00

2023

Individual / Group / Organization to whom service was PROVIDED	Service performed and whom you performed the service with if applicable	Н	ours
Cattleman's Group	Volunteered to Grill Burgers	4	1.00
	тотл	\L 4	1.00

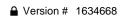
Qualification Check

	Your Value	Condition
At least 2 different activities	2	MET
At least 25 hours	11.0	NOT MET





Item	Value
FFA Member Number	MISSING
Missing DOB	MISSING
High school graduation year (or date left school)	MISSING
Candidate has been an active FFA member for at least the immediate past 24 months.	MET
Candidate has the Chapter and Greenhand FFA Degree.	MET
Non-cash income and expense is balanced each year on the Income/Expense Report.	MET
Accuracy Check for the Balance Sheet (Assets = Liabilities + Equity) & Growth	MET
Candidate has recorded of at least 25 hours community service and at least 2 different activities. (Organizations and activities must be manually reviewed in records.)	NOT MET
Student qualifies for the Degree with earnings, productively invested, and hours.	MET
Student has done at least 5 activities above the chapter level. Activities must be manually reviewed in records.	NOT MET





All areas must be answered and approved by FFA Advisor

Circle Initial			Circle "Y" if the statement is "YES" and "N" if the statement is "No". Please Initial!	
Y	N	1	۱.	Has the student performed at least ten (10) parliamentary procedure abilities?
Y	N	2		Has the student given a six-minute speech on a topic related to agriculture or FFA? What was the topic (list in the space below)?
Υ	N	3	3.	In reviewing FFA activities (section in this award application), the student has been involved in a minimum of 3-regional, 2-state or 1-national activity.
Y	N	4	1.	The candidate, parent/guardian, chapter president, chapter advisor and administration have signed the cover page of this application.
Y	N	5		All information in this application is accurate, represents records and work done by the student and is completely documented in their record book.

Signature of FFA Advisor	 Date