



Applicant Information

Applicant Name

Statement of	Candidate and	Parent/Guardian
--------------	---------------	------------------------

	ation and certify that the records are true, complete and accurate and we hereby permit for any information included in the application with the exception of the following:
Date	Parent/Guardian Signature
Date	Candidate's Signature
Certification	
to the organization, chapter, Date	L. Furthermore, we verify that he/she has conducted themselves in a manner to be a credit school and community. Chapter President Signature
to the organization, chapter,	school and community.
to the organization, chapter, Date	Chapter President Signature



KY KY9999

Applicant Contact Information

Name as you want it to appear on the certificate

State Key2021

Gender

Male

Address

111 Ffa Camp Rd

Email Address

record.keeping@kyffa.org

Parent/Guardian Name
State Key 2021

Parent/Guardian Occupation

Teacher

Name on the FFA Chapter Roster (if different)

Name Pronunciation

Hardinsburg

Home Phone

Λ1

State

KY

Zip Code **40143-2529**

270-756-2301

Parent/Guardian Name

Kentucky FFA
Parent/Guardian Occupation

Farmer

Chapter Information

FFA Chapter Name

Kentucky Recordbook Contest

School Address

500 Mero Street

School Phone

502-564-3472

School Name

Record Keeping Exam

School State

KY

School Zip Code

40601

Chapter Advisor(s)

Frankfort

School City

Matt Chaliff; W. C. Montgomery

FFA History

Year FFA Membership Began

2018

Had continuous active FFA membership for the past 24 months?

Yes

Year Received Greenhand Degree

2018

Year Received Chapter Degree

2019

Have your State and National FFA Dues been paid?

Yes

Education Information

Hours:

High School Graduation Year

If not, give date left school

Years of Ag Education Offered (grades 7-12) in high school last attended

4.00

Ag Education completed in High School

Postsecondary/Vo-Tech Education Completed

Four-year College Completed

Years: 4.00

Semesters:

Quarters: Semesters:

Quarters:

Major

2021

School Attended

Military Duty - Dates of Full-Time Active Military Duty

World Experiences in Agriculture - Date of International Placement

● Version # 1091895



Page 2 of



I. Application Dates

Began Agricultural Education Application Ending Date 8/15/2019 12/31/2020

II. SAE Types

____ Exploratory, Supplemental, or Improvement

____ Research

X Placement

X Entrepreneurship

III. Assets

1. Current/Operating Assets	Value at Beginning Date	Value at Ending Date
a. Cash on hand, checking and savings	\$0	\$0
b. Cash value - bonds, stocks, life insurance	\$0	\$0
c. Notes & Accounts Receivable	\$0	\$0
d. Current Inventory (Entrepreneurship Experiences)		***
1. Investment in harvesting and growing crops	\$0	Itemized ending
Investment in feed, seed, fertilizer, chemical, supplies, prepaid expenses, and other current assets	\$0	inventory values are reported on
3. Investment in merchandise, crops and animals purchased for resale	\$0	"Ending Current Inventory" page.
4. Investment in raised market livestock & poultry	\$0	inventory page.

2. Non-Current Inventory	Value at Beginning Date	Value at Ending Date
a. Investment in non-depreciable draft, pleasure, and breeding animals	\$0	Itemized ending
b. Investment in depreciable draft, pleasure, and breeding animals	\$0	inventory values
c. Investment in depreciable machinery, equipment, and fixtures	\$0	are reported on
d. Investment in depreciable land improvements, buildings, and fixtures	\$0	"Ending Non- Current
e. Investment in land	\$0	Inventory" page.

[V. Liabilites Value at Beginning Date		Value at Ending Date
a. Accounts and notes payable	\$0	\$913
b. Current portion of non-current debt (the portion of non-current debt during this calendar year)	\$0	\$800
c. Real Estate Mortgages (total real estate mortgages minus current portions)	\$0	\$0
d. Other non-current liabilities (total other non-current liabilities minus current portions)	\$0	\$800

V. Personal Cash Income & Expense


Total Value

a. Sources of cash gifts	\$0
b. Sources of cash from Ag related (non-SAE) and personal earnings	\$0
c. (Deduct) Total Personal Expense/Draw	\$762
d. (Deduct) Education Expenses Taken Out	\$0





Pathway	Employer or Project Name Job Title, Responsibilites, or Project Description	Unpaid Hours	Paid Hours	Total Hours	Gross Earnings	Current Expenses
Plant Systems	Placement at Green Thumb Greenhouse I worked as a laborer at Green Thumb Greenhouse. I filled post, transplanted, watered, and assisted with sales.		142	142	\$1,491	-
	TOTAL		142	142	\$1,491	



Pathway	Pathway Name & Description	
Animal Systems	Blue Heeler Puppy Production I bought a Blue Heeler female in September.	1 head

2020

Pathway Name & Description		Size/Scope of Enterprise
Animal Systems	Blue Heeler Puppy Production My female Roxie had four puppies Roxie had four puppies in June. I sold the puppies. In November I bought a second Blue Heeler female. I am hoping to produce two to three litters of puppies in 2021.	2 head
Plant Systems	Sweet Corn Production I raised 0.5 acres of sweet corn. I exchanged labor with my father for use of his land and equipment. I secured a youth loan to help me purchase irrigation equipment. I sold my corn at the local Farmers Market.	0.5 acres





A. Harvested and Growing Crops/Plants on 12/31/2020

Description		Quantity	Value
QL'	C.	TOTAL	S.

B. Feed, Seed, Fertilizer, Chemicals, Supplies, Prepaid Expenses, and other Current Assets on 12/31/2020

Description	Quantity	Value
Fertilizer (Sweet Corn Production)	0.5 acres	\$125
Dog Food (Blue Heeler Puppy Production)	1 bag	\$15
	TOTAL	\$140

C. Merchandise, Crops, and Animals Purchased for Resale on 12/31/2020

Description	Quantity	Value
	TOTAL	

D. Raised Market Animals on 12/31/2020

Description	Quantity	Value
	TOTAL	

E. Non-Depreciable Draft, Pleasure, or Breeding Animals on 12/31/2020

Description	Quantity	Ending Total Value
	TOTAL	8

F. Depreciable Draft, Pleasure, or Breeding Animals on 12/31/2020

Description	Quantity	Acquisition Cost	Depreciation Claimed	Value
Roxie	1.00	\$850	\$188	\$663
Susie	1.00	\$750	\$81	\$669
	TOTAL	\$1,600	\$269	\$1,331

G. Depreciable Machinery, Equipment, and Fixtures on 12/31/2020

Description	Acquisition Cost	Depreciation Claimed	Value
Dog Kennel	\$500	\$90	\$410
Irrigation Equipment	\$2,250	\$400	\$1,850
Rotary Tiller	\$150	\$25	\$125
TOTAL	\$2,900	\$515	\$2,385

H. Depreciable Land Improvements, Buildings, and Fences on 12/31/2020

Description	Acquisition Cost	Depreciation Claimed	Value
TOTAL			-

I. Land on 12/31/2020

Description	Quantity	Acquisition Cost
<u>*</u>	TOTAL	



2021 Kentucky State FFA DegreeIncome and Expense Summary of SAE Program

	2019	2020	Total
1 Payanuas from Operations	2013	2020	Total
1. Revenues from Operations	¢ΣΓ	¢140	¢140
a. Closing Current Inventory b. Beginning Current Inventory	\$25 \$0	\$140 \$25	\$140 \$0
c. Change in Current Inventory	·	\$115	
	\$25		\$140
d. Cash Sales	\$0	\$1,516	\$1,516
e. Value Used at Home (Non-cash)	\$0	\$32	\$32
f. Value of Production Transferred to other enterprise, Transferred to Non-Current, Bartered or Labor Exchanged (Non-cash)	\$0	\$175	\$175
g. Gross Revenues (Change in Current Inventory and Total Sales)	\$25	\$1,838	\$1,863
2. Expenses from Operations			<
a. Inventory Purchased for Resale (Cash)	\$0	\$0	\$0
b. Inventory Purchased for Resale (Non-Cash Transfers)	\$0	\$0	\$0
c. Cash Expenses (all other types)	\$27	\$881	\$908
d. Non-Cash Expenses (Transferred, Bartered,	\$0	\$25	\$25
or SAE Labor Exchange) e. Contributed Non-Cash Expenses (Gift or non-	\$0	\$100	\$100
SAE Labor Exchange) f. Total Operating Expenses	\$27	\$1,006	\$1,033
3. Net Income from Operations	-\$2	\$832	\$830
4. Non-Current Inventory			
a. Closing Inventory	\$3,261	\$3,716	\$3,716
b. Transfer in from Operations (Non-Cash Transfers of non-current assets)	\$0	\$150	\$150
c. Contributed Inventory (Outside contribution of non-current assets - qift)	\$500	\$0	\$500
d. Purchases	\$3,100	\$750	\$3,850
e. Beginning Inventory	\$0	\$3,261	\$0
			•
f. Sales	\$0	\$0	\$0
g. Non-Cash Sales	\$0	\$0	\$0
h. Net Non-Current Transactions	-\$339	-\$445	-\$784
5. Net Income From Operations & Net Non- Current Transactions	-\$341	\$387	\$46
6. Annual Profitability Measures			
a. Operating Profit Margin (OPM)			
Net Operating Income/Totals Sales = % of sales related to profit		45%	45%
Net Operating Income/Totals Sales = % of		45%	45%
Net Operating Income/Totals Sales = % of sales related to profit b. % of Total Returns from Net Non-Current		45%	45 <mark>%</mark>
Net Operating Income/Totals Sales = % of sales related to profit b. % of Total Returns from Net Non-Current Gains (Net Non-Current Gains/Total Gains) c. Review Non-Current Ending Inv. Value		45%	45%
Net Operating Income/Totals Sales = % of sales related to profit b. % of Total Returns from Net Non-Current Gains (Net Non-Current Gains/Total Gains)	YES	45% YES	45% YES



2021 Kentucky State FFA DegreeFinancial Balance Sheet Statement - Assets & Liabilities

A. Assets	Beginning Value	Ending Value
1. Current Assets		
a. Cash on hand, checking and savings	\$0	\$0
b. Cash Value - Bonds, stocks, life insurance	\$0	\$0
c. Notes & Accounts Receivable	\$0	\$0
d. Current Inventory (Entrepreneurship Experiences)		
1. Investment in harvesting and growing crops/plants	\$0	\$0
2. Investment in feed, seed, fertilizer, chemical, supplies, prepaid expenses, and other current assets	\$0	\$140
3. Investment in merchandise, crops, and animals purchased for resale	\$0	\$0
4. Investment in raised market animals	\$0	\$0
e. Total Current Inventory	\$0	\$140
f. Total Current Assets	\$0	\$140
0		2 1
2. Non-Current Assets		
a. Non-Current Inventory		
1. Investment in non-depreciable draft, pleasure, and breeding animals	\$0	\$0
2. Investment in depreciable draft, pleasure, and breeding animals	\$0	\$1,331
Investment in depreciable machinery, equipment, and fixtures	\$0	\$2,385
4. Investment in depreciable land improvements, buildings, and fences	\$0	\$0
5. Investment in land	\$0	\$0
b. Total Non-Current Assets	\$0	\$3,716
3. Total Assets	\$0	\$3,856
^		-
B. Liabilities		
1. Current Liabilites		
a. Accounts and Notes Payable	\$0	\$913
b. Current Portion of Non-Current Debt (the portion of non-current debt during this calendar year)	\$0	\$800
c. Total Current Liabilites	\$0	\$1,713
2. Non-Current Liabilites		
a. Real Estate Mortgages	\$0	\$0
b. Other Non-Current Liabilities	\$0	\$800
c. Total Non-Current Liabilities	\$0	\$800
- V		
	200	

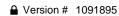




2021 Kentucky State FFA DegreeFinancial Balance Sheet Information - Personal Contribution & Net Worth

C. Summary of Contributed Capital (Personal Finances in Balance She	eet)	
1. Beginning Value		\$0
2. Sources of Cash Gifts		\$0
3. Sources of Cash from Ag Related (non-SAE) and personal earnings	Q'	\$0
4. Sources of Non-Cash Contributions (Current and Non-Current)		\$600
5. (Deduct) Non-Cash Sales for "Used at Home"		\$32
6. (Deduct) Total Personal Draw	Y	\$762
7. (Deduct) Education Expenses Taken Out		\$0
8. Net Personal Contribution		-\$194

D. Net Worth	Beginning Value	Ending Value
1. Contributed Capital (Repr <mark>esents t</mark> he value of personal contribution)	\$0	-\$194
2. Retained Earnings (Represents the value of SAE net income, entrepreneurship, placement, research)		\$1,537
3. Total Net Worth	\$0	\$1,343
4. Total Liabilities & Net Worth	\$0	\$3,856
E. Accuracy Check for the Balance Sheet (Assets = Liabilities + Equity) & Growth		
1. Beginning Value	MET	
2. Ending Value		MET
3. Difference (met = \$0)	\$0	\$0
4. Total Growth in Equity		\$1,343
F. Financial Management Ratios		
1. Current Ratio (Measure of Liquidity) (Current Assets/Current Liabilities)		0.08
2. Working Capital (Measure of Liquidity) (Total Current Assets minus Total Current Liabilities)	\$0	-\$1,573







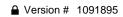
2021 Kentucky State FFA DegreeFinancial Balance Sheet Statement - Earnings & Productively Invested

G. SAE Earnings		
Placement SAE Earnings (Cash)		\$1,491
2. Entrepreneurship SAE Earnings (Cash & Non-Cash)		\$46
3. Total SAE Earnings (Retained Earnings)	Q'	\$1,537

H. Productively Invested	
1. Change in Net Worth (Productively Invested from Operations)	\$1,343
2. (Add) Total Educational Expenses (Personal Use)	\$0
3. (Deduct) Net Sources of Assets from Gifts or Non-SAE	\$0
4. Total Growth in Productively Invested	\$1,343

I. Unpaid Hours				
1. Total Unpaid Hours		0		
2. Factor Per Hour	QL'	3.56		
3. Unpaid hours allowance (hours x rate)	0,	0		

J. Qualification Check	Your Value	Condition
Qualified under at least one option (Details of each option are listed below)		NOT MET
Option 1 Conditions - Qualification on Finances		
a. Productively Invested at least \$1500	\$1,343	
b. SAE Earnings at least \$1500	\$1,537	
Option 2 Conditions - Qualification on Unpaid Hours		
a. Unpaid Hours at least 300	0	
Option 3 Conditions - Qualification on Combination		
a. Unpaid Hours/300 + Productively Invested/\$1500 is at least 100%	90%	
b. Unpaid Hours/300 + SAE Earnings/\$1500 is at least 100%	102%	





Activity	Chapter	Area, District or Region	State	National Finals Multii-State	National
360 Leadership Conference	- V	20			
Rising Sun Conference	4		20	4	-
CDE: Fruit Impromptu Speaking - Fruit and Vegetable Impromptu Speaking	1		20		
National FFA Convention & Expo					19





Individual / Group / Organization to whom service was PROVIDED	Service performed and whom you performed the service with if applicable	Hours
County Fair Board	Volunteered at fall event	20.00
	TOTAL	20.00

2020

Individual / Group / Organization to whom service was PROVIDED	Service performed and whom you performed the service with if applicable		Hours
Baskets of Hope Event	Volunteered		6.00
		TOTAL	6.00

Qualification Check

	Your Value	Condition
At least 2 different activities	2	MET
At least 25 hours	26.0	MET

Item	Value	
FFA Member Number	MISSING	
Candidate has been an active FFA member for at least the immediate past 24 months.	MET	
Candidate has the Chapter and Greenhand FFA Degree.		
Non-cash income and expense is balanced each year on the Income/Expense Report.	MET	
Accuracy Check for the Balance Sheet (Assets = Liabilities + Equity) & Growth	MET	
Candidate has recorded of at least 25 hours community service and at least 2 different activities. (Organizations and activities must be manually reviewed in records.)	PENDING REVIEW	
Student qualifies for the Degree with earnings, productively invested, and hours.	NOT MET	
Student has done at least 5 activities above the chapter level. Activities must be manually reviewed in records.	NOT MET	

All areas must be answered and approved by FFA Advisor

Cir	cle	Initial	Circle "Y" if the statement is "YES" and "N" if the statement is "No". Please Initial!
Υ	N	1.	Has the student performed at least ten (10) parliamentary procedure abilities?
Y	N	2.	Has the student given a six-minute speech on a topic related to agriculture or FFA? What was the topic (list in the space below)?
Υ	N	3.	In reviewing FFA activities (section in this award application), the student has been involved in a minimum of 3-regional, 2-state or 1-national activity.
Y	N	4.	The candidate, parent/guardian, chapter president, chapter advisor and administration have signed the cover page of this application.
Y	N	5.	All information in this application is accurate, represents records and work done by the student and is completely documented in their record book.

Signature of FFA Advisor	 Date